

journal homepage: http://civiljournal.semnan.ac.ir/

Compressive Strength Prediction Using the ANN Method for FRP Confined Rectangular Concrete Columns

Y. Sharifi¹*, F. Lotfi² and A. Moghbeli³

1. Associate Professor, Department of Civil Engineering, Vali-e-Asr University of Rafsanjan, Iran

2. Master of structures, Faculty of Engineering, Institute of Higher Education Allameh Jafari Rafsanjan, Iran

3. Master of structures, Department of Civil Engineering, Vali-e-Asr University of Rafsanjan, Iran

*Corresponding author: *yasser_sharifi@yahoo.com* (*y.sharifi@vru.ac.ir*)

ARTICLE INFO

ABSTRACT

Article history: Received: 27 March 2018 Accepted: 07 November 2018

Keywords: ANN, Compressive Strength, FRP Confined Rectangular Concrete Columns, Garson's Algorithm.

Fiber Reinforced Polymer (FRP) was extensively employed as confinement strengthen external to the RC structures. Substantial studies were carried out in order to assess a more exact formula for measuring the strength enhancement of such strengthens concrete columns. A database from several experimental tests was gathered. A comparison between the experimental values and existing formulae called an urgent need for a more exact formula. Therefore, the aim of this paper is to develop an exact formula based artificial neural networks (ANNs), and to present the strength enhancement. The ANNbased method was simulated in consonance with the collected database and an exact formula generated. The proposed formula was compared to current formulae employing the gathered database. The results revealed that the new formula based ANN gives the best accuracy than others. A sensitivity analysis based on Garson's algorithm was generated for indicating the value of each applied variable.

1. Introduction

Retrofitting of the RC columns applying FRP as confined reinforcement, exhibited the enhancement of the capacity and performance of structures columns. A series of different strength models to demonstrate the performance of RC columns retrofitted using FRP were conducted recently [1-9]. The most majority of the proposed formulae that are pursuant to the Richart et al. [10] model, apply for circular concrete sections that estimate the enhancement in terms of capacity, the thickness and number of used FRP, and the section diameter. To our knowledge, there were several attempts inquiring the FRP application for rectangular sections than the circular ones [11-13]. Since the pressure in reason of FRP confinement of a rectangular column around its perimeter is not uniform,, it is challenging to formulate the distribution of stress exactly. The proposed formulae were the same for circular and rectangular sections, previously. Currently, in order to modify the nonuniform stress distribution a ratio as shape factor has been introduced. Therefore, it would be of special interest to present an exact formula in order to assess the performance of a rectangular. Equation 1 present the enhanced compressive strength of FRP-confined RC columns.

$$f_{cc}' = f_{co}' \left(1 + a \frac{f_l}{f_{co}'} \right) \tag{1}$$

 f'_{cc} : Strength enhancement of FRP-confined RC column; f'_{co} : the compressive capacity of the RC column; f_l : The confinement lateral strength, $f_l = 2tf_{FRP} / d$; *a*: the factor for confinement effectiveness; f_{FRP} : The FRP strength; *t*: The FRP thickness; *d*: The column diameter.

Nowadays, ANN has been applied in the simulating of several civil engineering problems by researchers. The application of conventional methods to derive a formula to measure the capacity of FRP-confined RC

columns, in reason of unknown multivariable and noisy database is unlikely suitable. In this study, the ANN is applied to anticipate the capacity of the FRP confined concrete columns. ANN was employed for inputmodels. this model. output In the experimental dataset is used for training the system. If applying the dataset collects appropriate information on the problem, consequently the trained ANN model will contain sufficient information on the output and the model can be present as a reliable model. In several published currently papers, ANN has been used for different applications in engineering [14-32]. As mentioned above, collecting an exact experimental database is an essential activity in first. Therefore, a large numbers specimens on the FRP confined concrete columns were congregated. Besides, all of the important existing formulae for strength enhancement of FRP-confined RC columns were collected. The existing formulae to measure the strength of FRP-confined RC columns are tabulated in Table 1. A new formula based ANN approach was conducted here.

Table 1. The Wodel's used for TKI-Commed Concrete Compressive Strength.							
Researchers	Equations for $\frac{f'_{cc}}{f'_{co}}$	References					
Mirmiran et al.	$\frac{f_{cc}'}{f_{co}'} = 1 + 6 \left(\frac{2r}{D}\right) \left(\frac{f_l^{0.7}}{f_{co}'}\right)$	[33]					
ACI	$\frac{f_{cc}'}{f_{co}'} = -1.254 + 2.254 \sqrt{1 + \frac{7.94k_s f_l}{f_{co}'}} - 2\frac{k_s f_l}{f_{co}'}$	[34]					
Lam and Teng	$\frac{f_{cc}'}{f_{co}'} = 1 + 3.3 \left(\frac{A_e}{A_c}\right) \left(\frac{f_l}{f_{co}'}\right)$	[11]					
Al-Salloum	$\frac{f_{cc}'}{f_{co}'} = 1 + 3.13k_s \left(\frac{b}{D}\right) \left(\frac{f_l}{f_{co}'}\right)$	[35]					
Restrepo and De Vino	$\frac{f_{cc}'}{f_{co}'} = \alpha_1 \alpha_2$ $\alpha_1 = 1.25(1.8 \sqrt{1+7.94} \frac{f_{i,jx}}{f_{co}'} - 1.6 \frac{f_{i,jx}}{f_{co}'} - 1)$ $\alpha_2 = \left[1.4 \frac{f_{i,jy}}{f_{h,jx}} - 0.6(\frac{f_{i,jy}}{f_{i,jx}})^2 - 0.8 \right] \sqrt{\frac{f_{i,jx}}{f_{co}'}} + 1$	[36]					

 Table 1. The Models used for FRP-Confined Concrete Compressive Strength.

	$f_{l,jx} = \frac{2nt}{b}k_sf_j$	
	$f_{l,jy} = \frac{2nt}{h}k_s f_j$	
	$f_{l,jx} = \frac{2nt}{b} k_s f_j$ $f_{l,jy} = \frac{2nt}{h} k_s f_j$ $k_s = 1 - \frac{(b-2r)^2 + (h-2r)^2}{3bh(1-A_s)}$	
Shehata et al.	$\frac{f_{cc}'}{f_{co}'} = 1 + 0.85 \left(\frac{f_l}{f_{co}'}\right)$	[37]
Kumutha et al.	$\frac{f_{cc}'}{f_{cc}'} = 1 + 0.93 \left(\frac{f_l}{f_{cc}'}\right)$	[38]

2. Experimental Database

In this article, the experimental dataset for using in the ANN model was obtained from reliable technical literatures [11, 35, 37, 39-47]. The statistics of these variables that applied for the development of the ANN structure, are depicted in Table 2. Moreover, in order to illustrate the distribution of these parameters, the frequency histograms are highlighted in Fig. 1. Fig. 1 presents the suitable used database that can be employed trustworthy.

Table 2. The variables descriptive statistics.

Parameter	b(mm)	h(mm)	r(mm)	f _{co} (Mpa)		F _{FRP} (Mpa)	E _{FRP} (Mpa)	f cc (Mpa)
Mean	158.7	183	28.9	33.46	0.53	3486.5	201	47.5
Std. Error of Mean	3.12	3.90	0.93	0.74	0.05	87.56	4.87	1.07
Median	150	150	30	33	0.34	3788	229	45.6
Mode	150	150	30	35.3	0.34	3500	230	56.20
Std. Deviation	43.01	53.80	12.80	10.23	0.75	1206.93	67.16	14.80
Variance	1849	2894	163	104	0.57	1456677	4510	219
Skewness	1.72	1.11	0.67	0.53	3.92	-1.624	-1.864	0.58
Std. Error of Skewness	0.18	0.17	0.18	0.18	0.18	0.18	0.18	0.18
Kurtosis	4.17	0.24	0.39	-0.42	17.5	1.42	1.84	0.38
Std. Error of Kurtosis	0.35	0.35	0.35	0.35	0.35	0.35	0.35	0.35
Range	226	205	55	36.90	4.92	4289	243	73.7
Minimum	79	100	5	18.30	0.12	230	14	17.2
Maximum	305	305	60	55.2	5.04	4519	38207	90.9

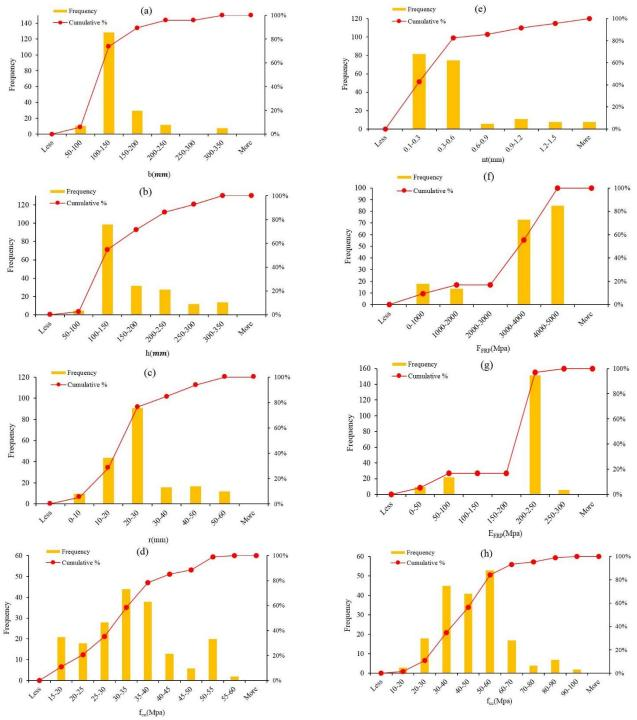


Fig. 1. Variables histograms used in the model generation.

3. Artificial Neural Networks

In the present research ANN is applied to inquire the practical formula for measuring the capacity of the FRP-retrofitted RC columns. The relation of the output (compressive strength of FRP-confined RC column) and inputs variables was generated by ANN procedure. The most reputable method of the ANN was introduced as multilayer perceptron (MLP). The MLP

137

applies feed-forward procedure for generations. The MLP has been inaugurated as one of the powerful network for examination each continuous function in each desired accuracy [48, 49]. The feedforward process examines one or several variable/s as output/s applying foreteller inputs variables (see Fig. 2). The network process of feed-forward is based on the layer's formation and connected synapses. A value that named weight is labeled to each synapse, demonstrates the effect of its neuron and consequently input. Besides, a supervised algorithm that is applied for multilayers networks was employed. Backpropagation (BP) process compares the obtained output from algorithm to real value and adapt the results until the specified error obtained. The ANN generates using a trial and error process that each input variables specified by a weight. Subsequently, the input nodes is inaugurated as:

$$net_j = \sum_{i=1}^n w_{ij} x_i + b_j \tag{2}$$

where net_i identified as the set data for neuron; and x_i , b_i and w_{ii} are the input, the bias and the weight for each parameters, Finally, the respectively. output was evaluated applying the function that generated for present ANN. There are several transfer functions including Sigmoid, Hyperbolic tangent and Gaussian functions. The outputs function was identified as below:

$$out_{j} = f\left(net_{j}\right) \tag{3}$$

where out_j and f identify as the output and transfer function, respectively.

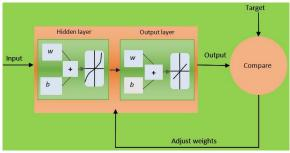


Fig. 2. An ANN structure schematically.

In this paper, the Levenberg-Marquardt (LM) algorithm is performed. The LM is an optimized algorithm that in the least apaches than other algorithms convergence [50].

3.1. Performance Measures

Four criteria were employed to investigate the efficiency of the established ANN based model. The following parameters introduced as absolute percentage error (*Err*), mean absolute error (*MAE*), mean squared error (*MSE*) and correlation coefficient (R) as below:

$$Err_{i} = \frac{\left|y_{i} - t_{i}\right|}{t_{i}} \times 100 \tag{4}$$

$$MAE = \frac{1}{N} \sum_{i=1}^{N} |y_{i} - t_{i}|$$
(5)

$$MSE = \frac{1}{N} \sum_{i=1}^{N} (t_i - y_i)^2$$
(6)

$$R = \frac{\sum_{i=1}^{N} (y_i - \overline{y}_i)(t_i - \overline{t}_i)}{\sqrt{\sum_{i=1}^{N} (y_i - \overline{y}_i)^2 \sum_{i=1}^{N} (t_i - \overline{t}_i)^2}}$$
(7)

where *N* show the number of samples, t_i and $\overline{t_i}$ show the exact and average of the exact outputs, respectively, and y_i and $\overline{y_i}$ show the examined and average of the examined outputs, respectively (for the ith output).

3.2. ANN Structure for Predicting f_{cc}

The experimental dataset was applied for developing a new formula to measure the compressive strength of the FRP-confined RC columns. The recognition of the variables influences the f_{cc} of FRP-confined RC columns is difficult and moreover, the effective parameters are not independent from each other and some of them may be strongly related together. After an initial survey the input and output parameters for model generating consist seven and one variables:

 $input = \{b, h, r, f_{co}, nt, F_{FRP}, E_{FRP}\}$ $output = \{f_{cc}\}$

where f_{cc} : The compressive capacity of FRP-confined RC columns. b, h, r, f_{co} , nt, F_{FRP} , and E_{FRP} were identified that affect the compressive strength. As noted, nodes numbers influence the model network, the ideal hidden nodes number is specified by trial-and-error process. Through enhancement of neurons number in the hidden layer, accuracy of network increases. On the other hand, it is clear that each network by more neurons in the hidden layer yields a tedious and lengthy equation. Therefore, by considering the accuracy of the model, in the current paper a model by two hidden layer nodes was generated. The R and MSE of the generated network consisting of the different nodes are protrayed in Figs. 3 and 4.

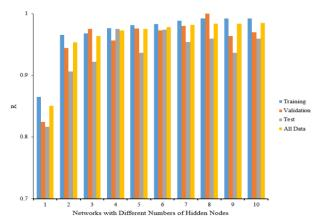
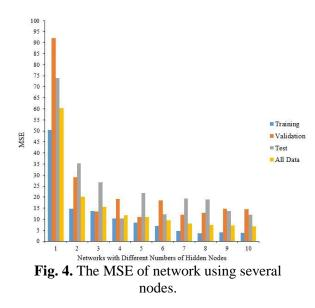


Fig. 3. Correlation coefficient (*R*) for different networks.



An ill-posed problem that happens during the training process is over-fitting. This happens as the addition of the new value to the generating network causes the error becomes remarkable. The early-stopping procedure was employed to rectify the overfitting problem. As mentioned above, the database was distributed in three groups concluding, training, validating, and testing. While the error in validating set increases the training, state is regenerated and the weights invalidating state were come back. In other words, the validating set is applied as an alternative approach, in order to avoid the over-fitting process, which causes network estimates suitable estimations of the other samples than those applied in the training set (See Fig. 5).

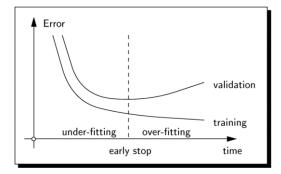


Fig. 5. The error of validation set increases from the specified point. [5].

Data distributed to three groups entitled training, validation, and testing. The distribution percent values in each set are arranged as 70, 15, and 15 for training, validation and testing sets model. Thus, from 190 data for the estimation of f_{cc} , 132 specimens were applied in training set, 29 specimens are applied for validating, and testing of model. It is a straightforward issue to introduce the amount of the used specimens in training set of the proposed model, and it is mainly related to the reliability of the model [52]. Frank and Todeschini [53] investigated the that optimized model achieves as the number of database specimens to applied variables exceed from 3. Moreover, they recommend the ratio 5 for a reliable model. Here, the noted ratio adjusted as 190/7 =27.14. Standardization of input and output values for model simulation made the developed model more optimized as below:

$$X_{si} = \frac{X_i - Mean}{SD} \tag{7}$$

where X_i is variable values, *Mean* and *SD* identified as the mean and standard deviation of variables, respectively. Therefore, the input and output layers

comprised seven and one neuron. respectively. Consequently, an ANN model concluding one layers with two neurons in hidden layer modified as LM/BP learning algorithm was established. The Log-Sigmoid transfer function was applied to derive the formulae in explicit form. The predicted results of f_{cc} values by ANN model are illustrated in Fig. 6. As it is exhibited in Fig. 6, training, validation and testing data sets yield a good correlations between actual and predicted values.

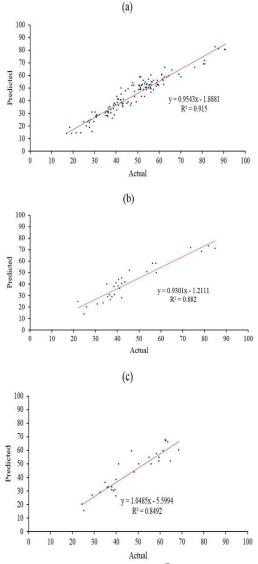


Fig. 6. Results of predicted f_{cc} based on the ANN (a) Training, (b) validation, and (c) testing.

3.3. Formula Assessment

Closed form equation can be established based on the constructed ANN model for predicting the f_{cc} of concrete columns. The output of each network can be stated as follow:

$$output = f\left(W_2 \times \left(f\left(W_1 \times X + b_1\right)\right) + b_2\right)$$
(8)

where W_1 and W_2 show the first- and second-layer weight matrix, respectively, moreover b_1 and b_2 display the first and second bias of layer. Consequently, the formula-based ANN method for assessing the f_{cc} is generated as:

$$output = f\left(W_2 \times \begin{bmatrix} 1 \\ f\left(W_1 \times X\right) \end{bmatrix}\right)$$

where

$$\begin{split} X &= \begin{bmatrix} 1 & x_1 & x_2 & x_3 & x_4 & x_5 & x_6 & x_7 \end{bmatrix}^T \\ W_1 &= \begin{bmatrix} b_{A1} & W_{1,A1} & W_{2,A1} & W_{3,A1} & W_{4,A1} & W_{5,A1} & W_{6,A1} & W_{7,A1} \\ b_{A2} & W_{1,A2} & W_{2,A2} & W_{3,A2} & W_{4,A2} & W_{5,A2} & W_{6,A2} & W_{7,A2} \end{bmatrix} \\ W_1 &= \begin{bmatrix} 0.099 & 0.6723 & -0.4581 & 0.5096 & -0.1027 & -1.0696 & -0.2357 \\ 0.0143 & 0.6869 & -0.4630 & 0.4916 & -0.1879 & -1.0688 & -0.2508 \end{bmatrix} \\ W_2 &= \begin{bmatrix} b_{out} & W_{A1,out} & W_{A2,out} \end{bmatrix} \\ W_2 &= \begin{bmatrix} 3.1816 & 211.8431 & -214.9806 \end{bmatrix} \end{split}$$

Finally, a formula based on the ANN method to assess the compressive strength is presented as follows:

$$f_{cc} = \left(94.6115 + \frac{3135.8}{1 + e^{-\beta_{1}}} - \frac{3182.2}{1 + e^{-\beta_{2}}}\right)$$
(9)

$$\beta_{1} = 0.0002 \times (b) + 0.0125 \times (h) - 0.0358 \times (r) + 0.0498 \times (f_{co}) - 0.1363 \times (nt) - 0.0009 \times (F_{FRP}) - (10) - 0.0035 \times (E_{FRP}) + 2.544$$

$$\beta_{1} = 0.0003 \times (b) + 0.0128 \times (h) - 0.0362 \times (r) + 0.0481 \times (f_{co}) - 0.2495 \times (nt) - 0.0009 \times (F_{FRP}) - (11) - 0.0037 \times (E_{FRP}) + 2.6576$$

4. Model Accuracy

The accuracy of the proposed formula-based ANN-model is depicted in Table 2. The parameters of *R*, *MSE* and *MAE* are selected to assess the performance of the presented formulation. For model validity, an accepted phenomenon introduced by Gandomi *et al.* [54]. This criteria expressed as follows: 1- For $|\mathbf{R}| > 0.8$, a strong correlation between the obtained and evaluated values happens. 2- For $0.2 < |\mathbf{R}| < 0.8$, a correlation between the obtained and evaluated values happens. 3- For $|\mathbf{R}| < 0.2$, a week correlation between the obtained and evaluated values happens.

Method	Training			Validation			Testing		
	R	MSE	MAE	R	MSE	MAE	R	MSE	MAE
Proposed equation	0.9566	35.5571	5.0567	0.9392	51.1020	5.9233	0.9215	43.6775	5.5226
Mirmiran <i>et al</i> .	0.8240	85.8963	7.1749	0.8716	66.4226	7.0488	0.7482	93.5278	7.7700
Institue(ACI) Committ American Concrete	0.8645	542.4004	21.1494	0.9150	506.4664	21.1398	0.8437	482.8296	19.9262
Restrepo and De Vino	0.8682	520.314	20.1107	0.9137	474.4924	19.5938	0.8367	509.6434	20.2659
Lam and Teng	0.8189	306.3745	14.7545	0.8464	314.4418	15.2415	0.9118	183.6548	12.2308
Al-Salloum	0.7901	357.5065	16.2591	0.8249	340.8241	15.9330	0.8768	224.6613	13.3079
Shehata et al.	0.7452	113.5239	7.7576	0.8000	114.5554	7.419	0.6436	126.4965	8.1558
Kumutha et al.	0.7528	104.1631	7.4875	0.8068	106.7285	7.2831	0.6593	115.0554	7.7131

Table 3. Accuracy of the existing models for f_{cc} evaluations.

Moreover, it is clear that for a strong model, the error values have to be at minimum. The evaluation measures presented in Table. 3 confirm that the proposed formulation (Eq. 9) are capable for prediction of f_{cc} in the concretes columns as confined applying FRP. Furthermore, for more comparison the obtained results of proposed formula and existing formulations have been plotted as presented in Figs. 7-13. In this study, the least dimension of column sections (**b**), long side of column sections (**h**), corner radius of a section (r), unconfined concrete strength (f_{co}) , total thickness of FRP (nt), tensile strength of FRP (F_{FRP}) and elastic modulus of FRP (E_{FRP}) are presented as major effective variables for assessing the f_{cc} . Accuracy of the ANN formula, and those evaluated from Mirmiran *et al.*, Institute (ACI) Committee American Concrete, Lam and Teng, Al-Salloum, Restrepo and De Vino, Shehata *et al.* and Kumutha *et al.* is examined and protrayed in Table 3.

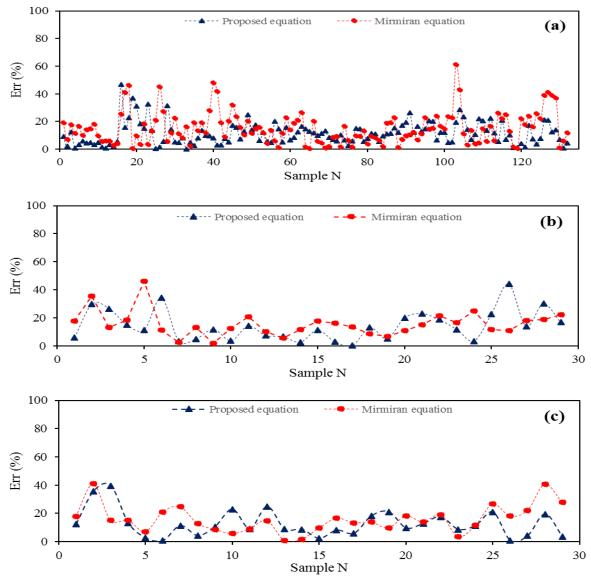


Fig. 7. Mirmiran *et al.* and proposed formula comparison: (a) training data, (b) validation data, (c) testing data.

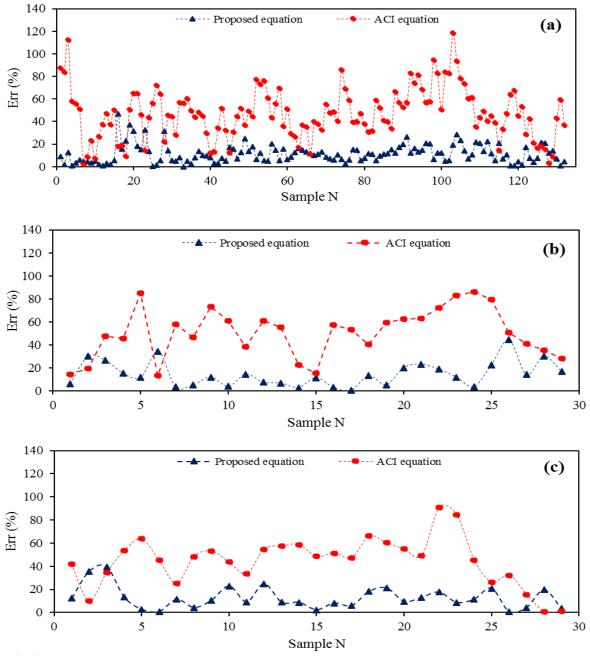


Fig. 8. The ACI and proposed formula comparison: (a) training, (b) validation data, (c) testing data.

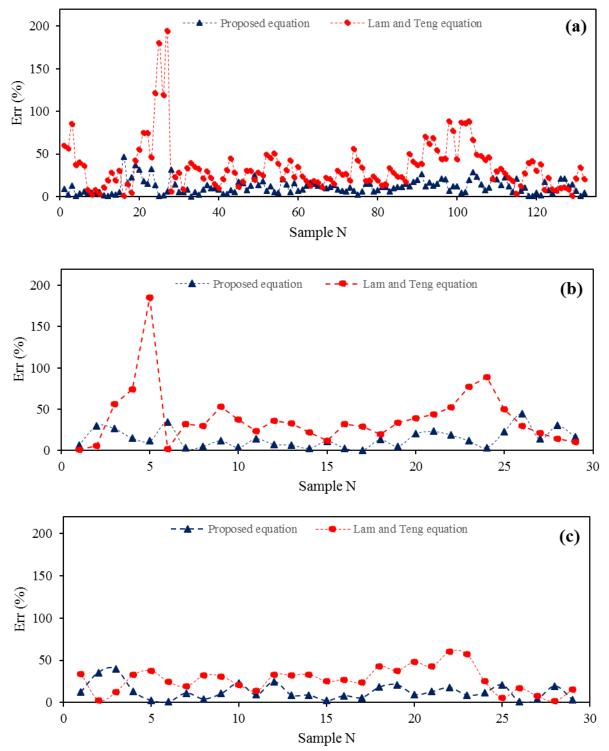


Fig. 9. The Lam & Teng, and proposed formula comparison: (a) training data, (b) validation data, (c) testing data.

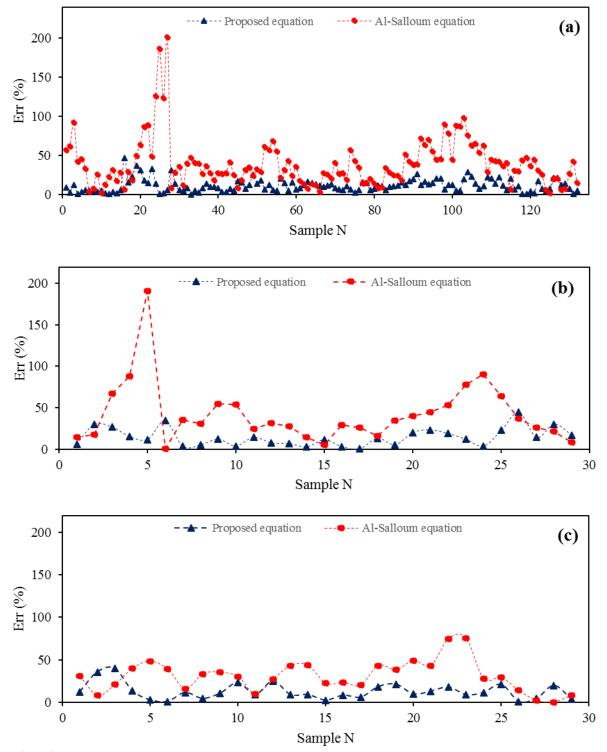


Fig. 10. The Al-Salloum and proposed formula comparison: (a) training data, (b) validation data, (c) testing data.

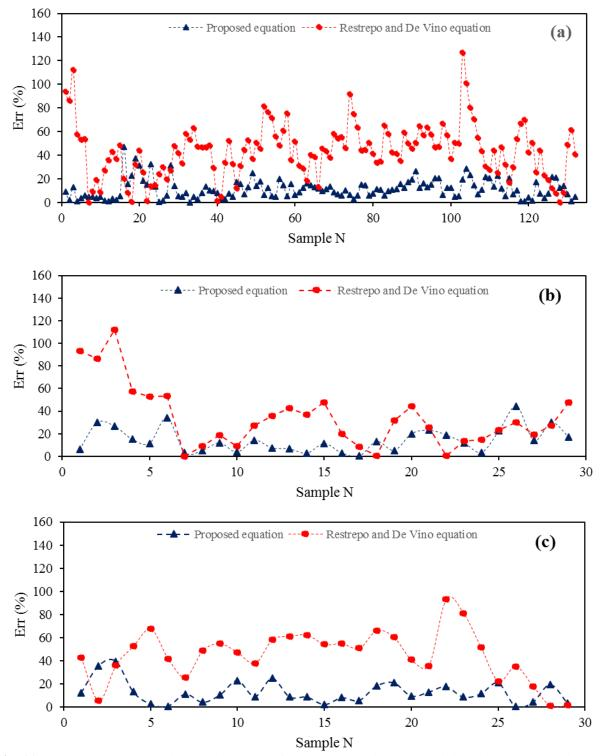


Fig. 11. The Restrepo & De Vino, and proposed formula comparison: (a) training data, (b) validation data, (c) testing data.

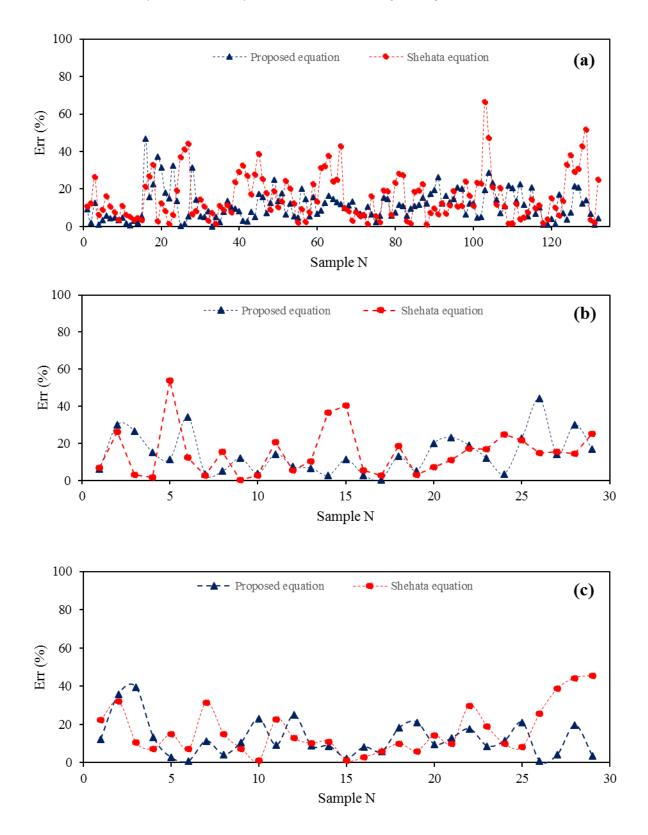


Fig. 12. The Shehata et al, and proposed formula comparison: (a) training data, (b) validation data, (c) testing data.

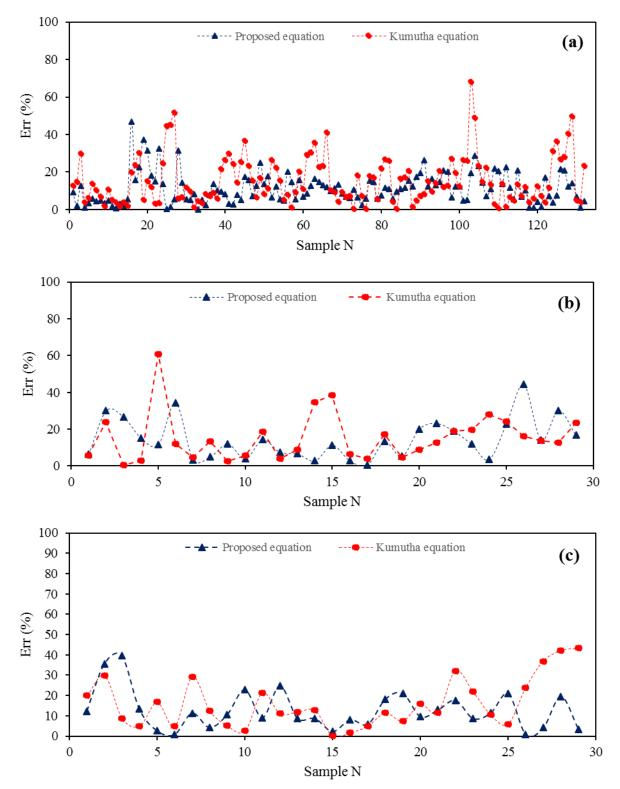


Fig. 13. The Kumutha et al and proposed formula comparison: (a) training data, (b) validation data, (c) testing data.

5. Sensitivity Analysis

Sensitivity analysis was employed for determining of the strengthen of each

variable. Garson's algorithm [56] was performed to compute the significance of the input variables. Fig. 14 illustrates the procedure of this algorithm. An example to demonstrate the Garson's algorithm is clarified as below:

1- The contribution of inputs through inputhidden-output linkage evaluates (e.g., $C_{Aa}=W_{Aa}\times W_{oA}$).

2- The inputs relative contributions evaluate (e.g., $r_{Aa} = |C_{Aa}|/|C_{Aa} + C_{Ab} + C_{Ac}|$).

3- The input relative contributions are summed (e.g., $S_a=r_{Aa}+r_{Ba}$).

4- The relative importance of each input (r_I) evaluates (e.g., $r_{Ia}=S_a/(S_a+S_b+S_c)$).

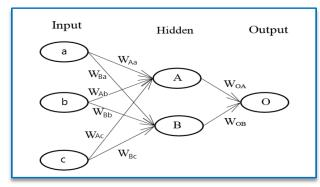


Fig. 14. Garson's algorithm used in ANN.

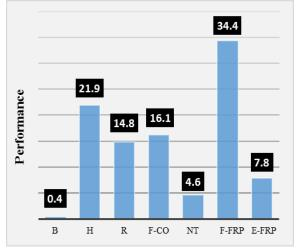


Fig. 15. Variables significance used in the ANN.

Fig. 15 reveals the significance of each parameters. It can be found that, the (F_{FRP}) and (h) demonstrated the most influence on the compressive capacity of FRP-confined RC columns.

5. Conclusions

In the current research, the ANN was applied to assess the compressive capacity of the **FRP-confined** RC columns. The experimental dataset including 190 specimens was obtained using 12 reliable technical literatures for ANN model development. Consequently, the ANN model containing two hidden layer neurons is constructed and seven input parameters were deliberated, including: the least dimension of column sections (b), long side of column sections (h), corner radius of a section (r), unconfined concrete strength (f_{co}) , FRP thickness (*nt*), FRP strength (F_{FRP}) and elastic modulus of FRP (E_{FRP}) . Next, the new formula based on ANN was presented and performance analysis was undertaken for confirmation of this formulae. It can be concluded that, the ANN formulation-based model give more exactness than other existing formulae. At the end, the importance of the applied parameters was determined using Garson's algorithm and it was found that the (F_{FRP}) and (h) exert dominant influences on the compressive capacity of FRP-confined RC columns, respectively. As a final point, the ultimate aim of the present research was developing precise equation to evaluate the compressive capacity of FRP-confined RC columns. The new proposed formulae can be by practical engineering applied applications.

REFERENCES

- [1] Spoelstra, M.R., Monti, G. (1999). "FRPconfined concrete model." Journal of Compos. Constr., Vol. 3, Issue 143, pp. 143–150. doi: 10.1061/(ASCE)1090-0268.
- [2] Chaallal, O., Hassan, M., Shahawy, M. (2003) "Confinement model for axially loaded short rectangular columns strengthened with fiber reinforced polymer wrapping." Journal of ACI Struct., Vol. 100, Issue 2, pp. 215–221.
- [3] Lam, L., Teng, J.G. (2003) "Design-oriented stress-strain model for FRP-confined concrete." Constr. Build. Mater, Vol. 17, Issue 6–7, pp. 471–489.
- [4] Harajli, M.H., Hantouche, E., Soudki, K. (2006) "Stress-strain model for fiberreinforced polymer jacketed concrete columns." Journal of ACI Struct., Vol. 103, Issue 5, pp. 672–682.
- [5] Wu, Y.F., Wang, L.M. (2009) "Unified strength model for square and circular concrete columns confined by external jacket". Journal of Struct. Eng., Vol. 135, Issue 3, pp. 253–261. doi: 10.1061/(ASCE)0733-9445.
- [6] Cui, C., Sheikh, S.A. (2010) "Analytical model for circular normal and high-strength concrete columns confined with FRP." Journal of Compos Constr., Vol. 115, pp. 562–572. doi: 10.1061/(ASCE)CC.1943-5614.0000115:562–572.
- [7] Lee, C.S., Hegemier, G.A., Phillippi, D.J. (2010) "Analytical model for fiberreinforced polymer-jacketed square concrete columns in axial compression." Journal of ACI. Struct, Vol. 107, Issue 2.
- [8] Wu, Y.F., Zhou, Y.W., (2010) "Unified strength model based on Hoek-Brown failure criterion for circular and square concrete columns confined by FRP". Journal of Compos Constr., pp. 175–184. doi: 10.1061/(ASCE)CC.1943-5614 .0000062.

- [9] Yazici, V., Hadi, M.N.S. (2012) "Normalized confinement stiffness approach for modeling FRP-confined concrete." Journal of Compos Constr., pp. 520–528. doi:10.1061/(ASCE)CC.1943-5614.0000283.
- [10] Richart, F.E., Brandtzaeg, A., Brown, R.L. (1928) "A study of the failure of concrete under combined compressive stress." Bulletin 1985, Univ. of Illinois Engineering Experimental Station, Champaign, IL.
- [11] Lam, L., Teng, J.G. (2003) "Designoriented stress-strain model for FRPconfined concrete in rectangular columns". Journal of Reinf. Plast. Compos, Vol. 22, Issue 13, pp. 1149– 1186.
- [12] Toutanji, H., Han, M., Gilbert, J., Matthys, S. (2010) "Behavior of large-scale rectangular columns confined with FRP composites." Journal of Compos Constr., pp. 62–71. doi: 10.1061/(ASCE)CC.1943-5614.0000051.
- [13] Wu, Y.F, Wei, Y.Y. (2010) "Effect of cross-sectional aspect ratio on the strength of CFRP-confined rectangular concrete columns." Eng. Struct., Vol. 32, Issue 1, pp. 32–45.
- [14] Naderpour, H., & Alavi, S. A. (2017). A proposed model to estimate shear contribution of FRP in strengthened RC beams in terms of Adaptive Neuro-Fuzzy Inference System. Composite Structures, 170, 215-227.
- [15] Ilkhani, M., Moradi, E., Lavasani, M. Calculation of Torsion Capacity of the Reinforced Concrete Beams Using Artificial Neural Network. Soft Computing in Civil Engineering, 2017; 1(2): 8-18. doi: 10.22115/scce.2017.48685
- [16] Hosseini, G. Capacity Prediction of RC Beams Strengthened with FRP by Artificial Neural Networks Based on Genetic Algorithm. Soft Computing in

Civil Engineering, 2017; 1(1): 93-98. doi: 10.22115/scce.2017.48392

- [17] Behfarnia, K., & Khademi, F. (2017). A comprehensive study on the concrete compressive strength estimation using artificial neural network and adaptive neuro-fuzzy inference system. Iran University of Science & Technology, 7(1), 71-80.
- [18] Khademi, F., & Jamal, S. M. (2016). Predicting the 28 days compressive strength of concrete using artificial neural network. i-Manager's Journal on Civil Engineering, 6(2), 1.
- [19] Heidari, H., Tavakoli, D. and Fakharian, P. (2014). "Approximate eigenvalue of plate by artificial neural networks." Journal of Modeling in Engineering, Vol. 11, Issue 35, pp. 49-62.
- [20] Naderpour, H., Fakharian, P., Rafiean, A. H. and Yourtchi, E. (2017). "Estimation of the Shear Strength Capacity of Masonry Walls Improved with Fiber Reinforced Mortars (FRM) Using ANN-GMDH Approach." Journal of Concrete Structure and Materials, Vol. 1, Issue 2, pp. 47-59.
- [21] Naderpour, H., Noormohammadi, E., Fakharian, P. (2017). "Prediction of Punching Shear Capacity of RC Slabs using Support Vector Machine." Concrete Research, Vol. 10, Issue 2, pp. 95-107.
- [22] Naderpour, H., Fakharian, P. (2017). "Predicting the Torsional Strength of Reinforced Concrete Beams Strengthened with FRP Sheets in terms of Artificial Neural Networks." Journal of Structural and Construction Engineering, Vol. 2017, -. doi: 10.22065/jsce.2017.70668.1023
- [23] Hosseini Vaez, S. R., Naderpour, H. and Barati, M. (1396). "The prediction of the flexural strength of NSM-FRP reinforced beams using artificial neural networks." Structural Engineering and Construction, Vol. 4, Issue 4, pp. 16-28.
- [24] Tohidi, S. and Sharifi Y. (2015). "Empirical modeling of distortional buckling strength

of half-through bridge girders via stepwise regression method." Advances in Structural Engineering, Vol. 18, Issue 9, pp. 1383-1397.

- [25] Tohidi, S. and Sharifi, Y. (2016). "Neural networks for inelastic distortional buckling capacity assessment of steel Ibeams." Thin-Walled Structures, Vol. 94, Issue 9, pp. 359-371.
- [26] Tohidi, S. and Sharifi, Y. (2014). "Inelastic lateral-torsional buckling capacity of corroded web opening steel beams using artificial neural networks." The IES Journal Part A: Civil & Structural Engineering, Vol. 8, issue 1, pp. 24-40.
- [27] Sharifi, Y. and Tohidi, S. (2014). "Lateraltorsional buckling capacity assessment of web opening steel girders by artificial neural networks–elastic investigation." Frontiers of Structural and Civil Engineering, Vol. 8, issue 2, pp. 167–177.
- [28] Sharifi Y, Tohidi S. (2014). "Ultimate capacity assessment of web plate beams with pitting corrosion subjected to patch loading by artificial neural networks." Advanced Steel Construction, Vol. 10, Issue 3, pp. 325-350.
- [29] Tohidi, S. and Sharifi, Y. (2014). "A new predictive model for restrained distortional buckling strength of halfthrough bridge girders using artificial neural network." KSCE Journal of Civil Engineering, Vol. 10, Issue 3, pp. 325– 350.
- [30] Tohidi, S. and Sharifi, Y. (2014). "Loadcarrying capacity of locally corroded steel plate girder ends using artificial neural network." Thin-Walled Structures, Vol. 100, issue 1, pp. 48–61.
- [31] Hosseinpour, M. Sharifi, H. and Sharifi Y. (2018). "Stepwise regression modeling for compressive strength assessment of mortar containing metakaolin." International Journal of Modelling and Simulation, https://doi.org/10.1080/02286203.2017.14 22096.

- [32] Tohidi, S. and Sharifi, Y. (2015).
 "Empirical Modeling of Distortional Buckling Strength of Half-Through Bridge Girders via Stepwise Regression Method." Advances in Structural Engineering, Vol. 18, Issue 9, pp. 1383-1397.
- [33] Mirmiran, A., Samaan, M., Shahawy, M. (1998) "Model of concrete confined by fibre composite." Journal of Struct. Eng., Vol. 124, Issue 9, pp. 1025–1031.
- [34] ACI 440. (2002) "Guide for the design and construction of externally bonded FRP systems for strengthening concrete structures." Detroit, Mich., American Concrete Institute.
- [35] Al-Salloum, Y.A. (2007) "Influence of edge sharpness on the strength of square concrete columns confined with FRP composite laminates." Compos. Part B Eng., Vol. 38, Issue 5, pp. 640–650.
- [36] Restrepo, J., deVino, B. (1996) "Enhancement of axial load-capacity of reinforced concrete columns by means of fiberglass–epoxy jackets." In: Proceedings of the 2nd International Conference on Advanced Composite Materials in Bridges and Structures (ACMBS-II), CSCE, Montreal, Canada, pp. 547–690.
- [37] Shehata, I.A.E.M., Carneiro, L.A.V., Shehata, L.C.D. (2002) "Strength of short concrete columns confined with CFRP sheets." Mater. Struct, Vol. 35, Issue 1, pp. 50–58.
- [38] Kumutha, R., Vaidyanathan, R., Palanichamy, M.S. (2007) "Behaviour of reinforced concrete rectangular columns strengthened using GFRP." Journal of cement and concrete composites, Vol. 29, Issue 8, pp. 609–615.
- [39] Rochette, P., Labossiére, P. (2000) "Axial testing of rectangular column models confined with composites." Journal of Compos. Constr, Vol. 3, Issue 129, pp. 129–136. doi:10.1061/(ASCE)1090-0268(2000)4.

- [40] Harajli, M.H., Hantouche, E., Soudki, K. (2006) "Stress-strain model for fiberreinforced polymer jacketed concrete columns." Journal of ACI Struct. Vol. 103, Issue 5, pp. 672–682.
- [41] Rousakis, T.C., Karabinis, A.I., Kiousis, P.D. (2007) "FRP-confined concrete members: Axial compression experiments and plasticity modelling." Eng. Struct, Vol. 29, Issue 7, pp. 1343–1353.
- [42] Masia, M.J., Gale, T.N., Shrive, N.G. (2004) "Size effects in axially loaded square-section concrete prisms strengthened using carbon fibre reinforced polymer wrapping. Can. J. Civ. Eng., Vol. 31, Issue 1, pp. 1–13.
- [43] Wang, L.M., Wu, Y.F. (2008) "Effect of corner radius on the performance of CFRP-confined square concrete columns: Test." Journal of Eng. Struct., Vol. 30, Issue 2, pp. 493–505.
- [44] Wu, Y.F., Wei, Y.Y. (2010) "Effect of cross-sectional aspect ratio on the strength of CFRP-confined rectangular concrete columns." Journal of Eng. Struct., Vol. 32, Issue 1, pp. 32–45.
- [45] Wang, Z.Y., Wang, D.Y., Smith, S.T., Lu, D.G. (2012) "CFRP confined square RC columns. I: Experimental investigation." Journal of Compos. Constr., pp. 150–160. doi:10.1061/(ASCE)CC.1943-5614.0000245:150–160.
- [46] Ilki, A., Kumbasar, N. (2003)
 "Compressive behaviour of carbon fibre composite jacketed concrete with circular and non-circular cross-sections." Journal of Earthq. Eng., Vol. 7, Issue 3, pp. 381–406.
- [47] Tao, Z., Yu, Q., Zhong, Y.Z. (2008) "Compressive behaviour of CFRPconfined rectangular concrete columns Mag." Concrete Res., Vol. 60, Issue 10, pp. 735–745.
- [48] Cybenko, J. (1989) "Approximations by super positions of a sigmoidal function." Math Control Signal Syst, pp. 303–314.

- [49] Marquardt, D. (1963) "An algorithm for least squares estimation of non-linear parameters." Journal of Soc. Ind. Appl. Math, Vol. 11, pp. 431–441.
- [50] Hagan, M.T., Menhaj, M.B. (1994) "Training feed forward networks with the Marquardt algorithm." IEEE Transactions on Neural Networks, Vol. 5, Issue 6, pp. 861-867.
- [51] Hristev, R.M. (1998) "The ANN book." GNU public license.
- [52] Gandomi, A.H, Tabatabaei, S.M., Moradian, M.H, Radfar, A., Alavi, A.H. (2011) "A New Prediction Model for the Load Capacity of Castellated Steel Beams." Journal of Constructional Steel Research, Vol. 67, pp. 1096–1105.
- [53] Frank, I.E., Todeschini, R. (1994) "the data analysis handbook." Amsterdam: Elsevier.
- [54] Gandomi, A.H., Mohammadzadeh S., Juan Luis Pérez-Ordóⁿezc, Alavi, A.H. (2014) "Linear genetic programming for shear strength prediction of reinforced concrete beams without stirrups." Applied Soft Computing, Vol. 19, pp. 112–120.
- [55] Alavi, A.H., Ameri M., Gandomi, A.H., Mirzahosseini, M.R. (2011) "Formulation of flow number of asphalt mixes using a hybrid computational method." Constr. Build. Mater. Vol. 25, pp. 1338–1355.
- [56] Garson, G.D. (1991) "Interpreting neuralnetwork connection weights." AI Expert, Vol. 6, pp. 47–51.